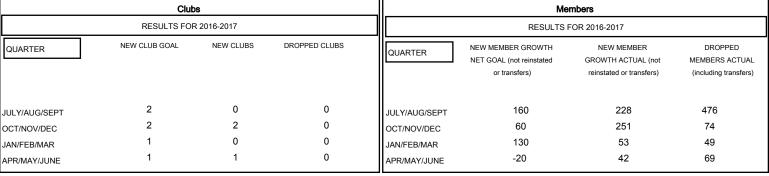


MONTHLY MEMBERSHIP PROGRESS REPORT

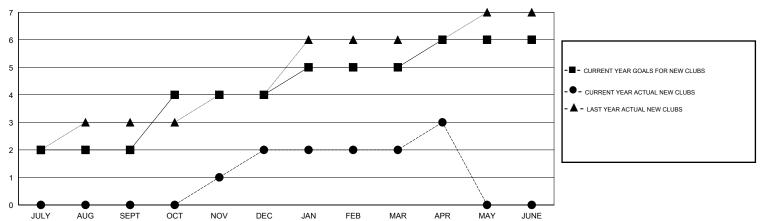
District 324B1

Results as of: 4/30/2017

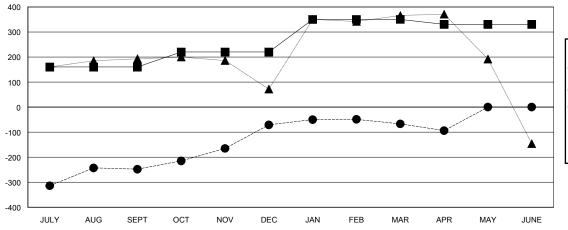




GOALS AND ACTUAL NEW CLUBS CUMULATIVE



GOALS AND ACTUAL MEMBERS CUMULATIVE



MEMBERSHIP DATA

٦٢

| -■- NEW MEMBER GROWTH NET GOAL |
|-----------------------------------|
| - ● - NEW MEMBER GROWTH ACTUAL |
| - ▲ - LAST YEAR MEMBERSHIP ACTUAL |
| |
| |
| |

| DROPPED CLUBS: 0 | |
|------------------|-----|
| DROPPED MEMBERS | |
| DECEASED | 24 |
| CLUB CANCELLED | 0 |
| OTHER | 644 |
| TOTAL | 668 |

| 74 CLUBS OF 91 ADDED 1 OR MORE NEW MEMBERS | GENDER DISTRIBUTION | | |
|--|---------------------|----------------------------------|-------|
| | MALE FEMALE | 4,187 (70.64%) 1,740 (29.36%) | |
| CLICK HERE FOR CUMULATIVE | TOTAL FAMILY UNIT | MEMBERS | 3,329 |

DUES

FAMILY MEMBERS PAYING HALF

2,013